

2008 Palomar Pomerado Health Community Health Needs Assessment

Rancho Bernardo Sub-Regional Report

April 2008

Acknowledgements

The 2008 Palomar Pomerado Health Community Health Needs Assessment was developed as a collaborative effort among the following community partners.

Palomar Pomerado Health

Chair: Tina Pope

Director Community Outreach and Development

Palomar Pomerado Health

Members:

Gustavo Friederichsen Chief Marketing and Communications Officer Palomar Pomerado Health

Elissa Hamilton, RN, CAN, BC, MBA Director, Home Health Services Palomar Pomerado Health

Marcia Jackson Chief Planning Officer Palomar Pomerado Health

Ann Koeneke

Director, Product Line Development Clinical Outreach Palomar Pomerado Health

Jerry Kolins, MD Chief Medical Quality Officer Palomar Pomerado Health

Nancy Roy
Chair, PPH Ramona/Julian Health Care Advisory Council

Palomar Pomerado Health

Lori Shoemaker, RN, MSN, CNAA-BC Chief Nursing Executive

Palomar Pomerado Health

Robert Trifunivic, MD

Medical Staff Development Officer

Bradley Wiscons

Director of Grant Services

Palomar Pomerado Health

Nick Xenitopoulos

Planning and Research Manager

Palomar Pomerado Health

Nick Yphantides, MD Consulting Executive Director

Health Development

Palomar Pomerado Health

Research Consultant

Michael Moder

Moder Research & Communications, Inc.

STATEMENT OF HEALTH NEEDS ASSESSMENT OBJECTIVES

The 2008 Palomar Pomerado Health Community Needs Assessment identifies trends and updated information regarding health needs throughout the Palomar Pomerado Health (PPH) service area. This information will be used to advance the PPH mission to promote health in the communities served and will also be used for:

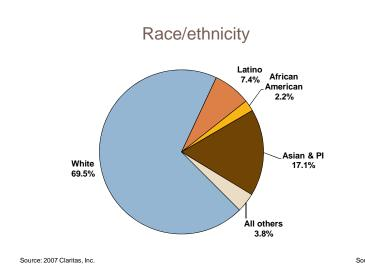
- Community health program planning
- Strategic planning
- Priority setting
- Decision making for allocation of resources
- Grant writing
- Identification of trends
- Service delivery
- Master facility planning
- HealthSource program planning
- Market development

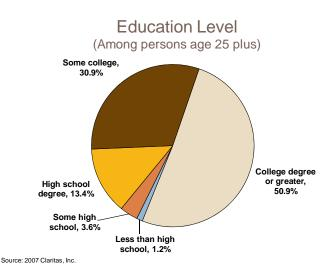
Rancho Bernardo

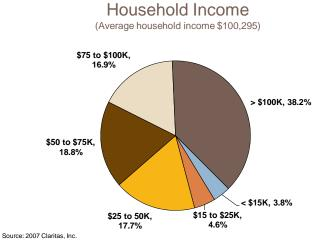
In 2007, the estimated population in the Rancho Bernardo service area was 70,222 and is expected to grow by 11.5% to over 78,200 by 2012. The population in the Rancho Bernardo service area represents 14.4% of PPH's service area and accounts for 28,630 households. There is an average of 2.5 persons per household.

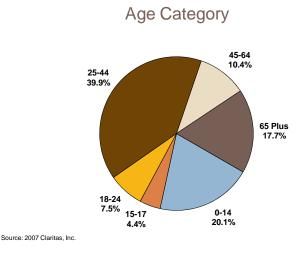
Review of demographic data by race/ethnicity found whites account for 69.5% of living in the Rancho Bernardo services area. Asians/Pacific Islanders and Latinos account for 17.1% and 7.4%, respectively.

The following charts present a snapshot of the current population based on several demographic variables.









Rancho Bernardo (continued)

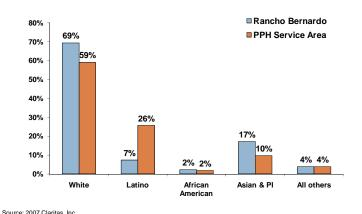
Comparison of Rancho Bernardo area to overall PPH service area

Review of several key socioeconomic indicators found persons living in the Rancho Bernardo area tended to have:

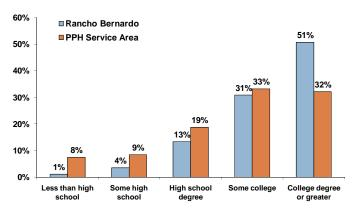
- A higher percentage of Asian/Pacific Islander population, 17.1% compared to 9.6% in the PPH service area overall.
- A higher level of education, with 50.8% having completed college or greater compared to 32.2% in the PPH service area overall.
- A higher average household income \$100,295 compared to \$87,180 in the service area overall.
- A larger older population, with almost 17.7% age 65 and over compared to 12.4% in the service area overall.

The following charts compare Rancho Bernardo to the overall PPH service area for select demographic variables.

Race/Ethnicity Comparison

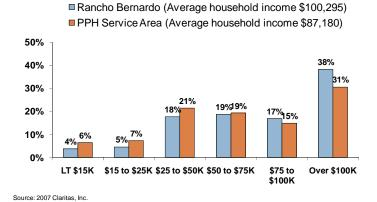


Education Level Comparison

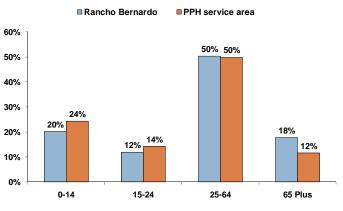


Source: 2007 Claritas, Inc

Household Income Comparison



Age Category Comparison



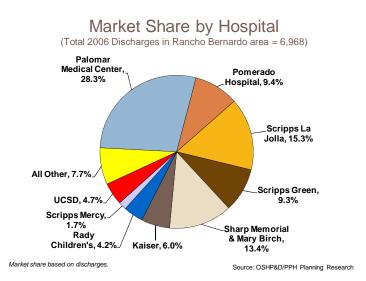
Source: 2007 Claritas, Inc.

Rancho Bernardo (continued)

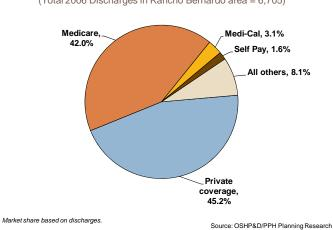
Hospital Utilization

Review of hospital inpatient utilization by persons living in the Rancho Bernardo area, based on inpatient discharges for patients having originated from PPH's service area, identified the following:

- During 2006, the Rancho Bernardo area accounted for 13.9% of discharges in the PPH service area (excluding newborns).
- Among the hospitals providing inpatient care to persons living in the Rancho Bernardo area during 2006, Palomar Medical Center and Pomerado Hospital accounted for 37.7% of discharges (A decline from 42.7% in 2003). Scripps hospitals accounted for 27.1% and Sharp hospitals accounted for 14.1%. Kaiser Hospital accounted for 6.0%.
- Obstetrics and newborn DRG product lines (based on PPH definition) accounted for almost 23.1% (1,552) of 2006 discharges.
- Medicare accounted for 42.0% of the discharges, 31.2% higher than the PPH's overall service area.

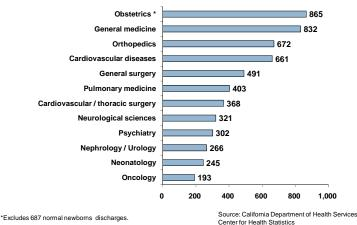


Market Share by Payor Type (Total 2006 Discharges in Rancho Bernardo area = 6,705)



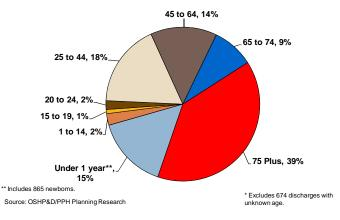
Discharges by Top 12 DRG Product Lines

(Total 2006 Discharges in Rancho Bernardo area = 6,705)



Discharges by Age Category*

(Total 2006 Discharges in Rancho Bernardo = 6,705)



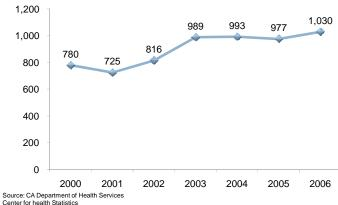
Rancho Bernardo (continued)

Birth Profile

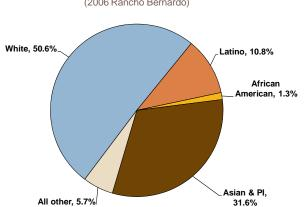
Review of the birth profile of mothers living in the Rancho Bernardo area found:

- During 2006, there were 1,030 live births among Rancho Bernardo area mothers.
- Between 2000 and 2006, the number of live births increased 32.1% annually, from 780 to 1,030.
- During 2006, 95% of mothers received prenatal care during the first trimester while 4% waited until the second trimester to begin prenatal care. Only 1.2% either waited until the third trimester or received no prenatal care.
- 1% of the mothers were under age 20.
- 8.5% of infants were low birth weight (under 2500 grams).

Live Births by Year – Rancho Bernardo

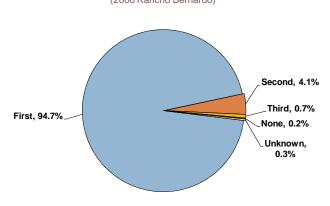


Race/Ethnic Category of Mother (2006 Rancho Bernardo)



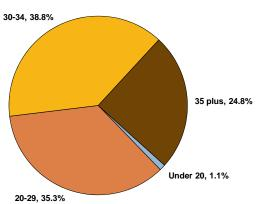
Source: California Department of Health Services Center for Health Statistics

Prenatal Care (2006 Rancho Bernardo)



Age Category of Mother

(2006 Rancho Bernardo)



Source: California Department of Health Services Center for Health Statistics

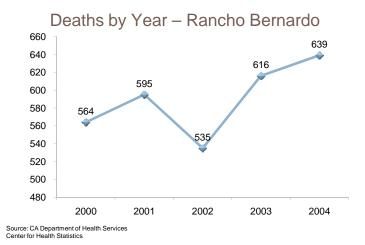
Source: California Department of Health Services Center for Health Statistics

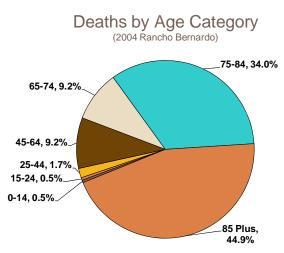
Rancho Bernardo (continued)

Leading Causes of Death

Review of the 2004 leading causes of death (*most recent data available*) among persons living in the Rancho Bernardo area found:

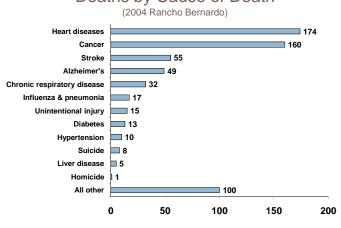
- During 2004, 639 Rancho Bernardo area residents died.
- During this period, 78.9% of the deaths were among persons age 75 and older.
- The four leading causes of death in 2004, accounting for 68.5% of all deaths, were:
 - Diseases of the heart 174 deaths, accounting for 27.2% of all deaths
 - Cancer 160 deaths, accounting for 25.0% of all deaths
 - Cerebrovascular disease 55 deaths, accounting for 8.6% of all deaths
 - Alzheimer's 49 deaths, accounting for 7.7% of all deaths





Source: California Department of Health Services Center for Health Statistics

Deaths by Cause of Death



Source: California Department of Health Services Center for Health Statistics